

**Investor Presentation** 2018 / 1st Quarter

# At a glance



INCORPORATION	1998
IPO	May 2012
# OF EMPLOYEES	457
CAPITAL	20.000.000,-TRY
BIST STOCK CODE	ORGE
EQUITY GROUP	A
INDICES	BIST MAIN/BIST ALL SHARES/BIST SERVICES/BIST CONSTRUCTION/KAT50/ZPYKAT
FREE FLOAT	46,18
SHAREHOLDER STRUCTURE	Orhan Gündüz %32,50
	Nevhan Gündüz %21,32
	Free Float %46,18

Growth 17/03-18/03	(%)	Profitability 2018/03	(%)	Return Last Close 8,16 TRY	(%)
Assets	27,26	EBITDA Margin	31,93	1 Month	-13,19
	27,20		51,55	3 Month	-14,11
EBITDA	-18,42	ROE	7,17	6 Months	-21,61
Net Sales	-5,62	Net Profit Margin	30,97	Annual	-15,96



- On the 2017 AGM, 30.000.000 TRY stock dividend distribution proposal of BoD was accepted. Our Capital Increase application (20.000.000 TRY to 50.000.000 TRY) was approved by CMB on May 7, 2018.
- On February, we buy back 259.801 TRY nominal valued company stocks for 2.326.597 TRY.
- On March 21, 2018, we are accepted to be the 120th member of Turkish Contractors Association.
- New work booked in 2018/Q1 reached 1.610.000 Euro+VAT (7.827.600 TRY+VAT); 2017/Q1 amount was 16.353.355 TRY+VAT.
- After the end of 2018/Q1, we're rewarded to undertake the additional electrical works of Kabataş-Mecidiyeköy-Mahmutbey Metro Project (Contract Size: 1.024.000 EUR +VAT); started agreement talks of additional works for Epique Island Project(Contract Size: 1.437.898,34 TRY + VAT).
- Backlog reached 101.431.071 TRY+VAT as of March 31, 2017, it was 111.004.688 TRY+VAT as of December 31, 2017.

### **Latest Projects in Service**





Project Quasar İstanbul / Fairmont Hotel Venue Mecidiyeköy / Istanbul / Turkey Activation Date December 2016 Construction Area 189.620 m2 Main Contractor Viatrans A.Ş - Meydanbey JV Contract Size 16.834.657,01 EUR + 4.150.527,72 USD Notes



Project Kartal-Kaynarca Subway Line Venue Kartal / Istanbul / Turkey Activation Date November 2016 Construction Area 250.000 m2 Main Contractor Şenbay-Öztaş-Albayrak JV Contract Size 11.242.942 EUR Notes

Interim Acceptance for the Project was taken and Final Acceptance Interim Acceptance for the Project was taken and Final process is ongoing. Acceptance process is ongoing.

Investor Presentation - 2018 / 1st Quarter

#### **New Projects**





Project Kabataş-Mecidiyeköy-Mahmutbey Subway Project Venue Istanbul / Turkey Est. Completion Date August 2018 Construction Area 45.000 m2 Investor / Main Contractor Alarko Holding Contract Size 2.634.000 EUR+VAT



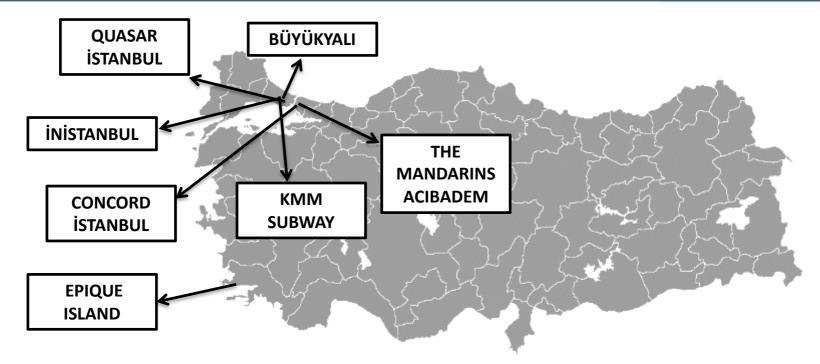
Project Inistanbul 3rd & 4th phases Venue Zeytinburnu / Istanbul / Turkey Est. Completion Date October 2018 Construction Area 176.000 m2 Investor / Main Contractor IS REIT-NEF / Sera Yapı Endüstrisi ve Ticaret A.Ş. Contract Size 28.450.990 TRY+VAT



Project Büyükyalı Venue Zeytinburnu / Istanbul / Turkey Est. Completion Date Jan 2019 Construction Area 550.000 m2 Investor / Main Contractor Özak-Yenigün-Ziylan JV Contract Size 39.794.241,89 TRY+VAT

## **Ongoing Projects**





PROJECT	CONTRACT VALUE	EST. COMPLETION DATE	
KMM SUBWAY	<b>KMM SUBWAY</b> 2.634.000 EUR*		
QUASAR İSTANBUL	16.834.657,01 EUR + 4.150.527,72 USD	JUNE2018	
CONCORD İSTANBUL	12.978.140 TRY	JUNE 2018	
THE MANDARINS ACIBADEM	11.935.000 TRY	MAY 2018	
EPIQUE ISLAND	15.000.000 TRY	DECEMBER 2018	
İNİSTANBUL	34.229.074 TRY + 5.488.088 EUR	DECEMBER 2018	
BÜYÜKYALI	39.794.241,89 TRY	JANUARY 2019	
*Additional contract at amount of 1.024.000 EUR+VAT was signed on 19.04.2018.			

# Major Completed Projects (2018/Q1 >3.500.000 m2)



Kartal-Kaynarca Subway/2016	Istanbul Naval Museum/2012	
CONRAD Hotel Renovation Project/2015	Prime Mall Antakya/2011	
Evora Istanbul Project/2015	Pendorya Mall/2009	
Mall of Istanbul Project/2014	ThyssenKrupp Plant/2008	
RönesansBiz Mecidiyeköy/2013	Askaynak Plant/2007	

# **Financial Statement & KPI**

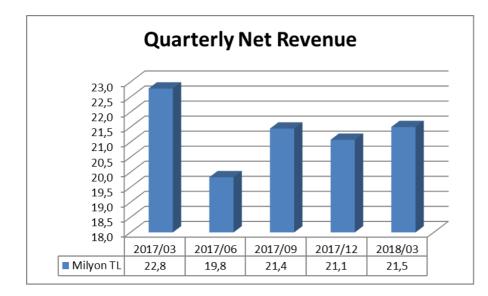


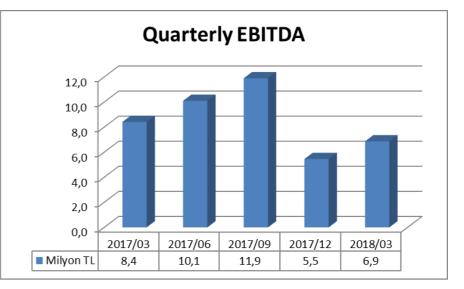
BALANCE SHEET	2016/12	2017/12	2017/03	2018/03
ASSETS	TRY	TRY	TRY	TRY
Current Assets	72.783.914	102.423.182	77.611.874	102.533.430
Cash & Equivalents	35.698.991	31.347.709	30.032.766	18.485.873
Income Due Construction Contracts	24.794.606	50.588.111	36.011.559	58.341.119
Non-current Asset	24.700.909	27.235.353	24.946.388	27.985.870
Long Term Investment	19.478.097	12.125.000	13.779.120	12.125.000
Tangible fixed assets	692.647	12.253.936	6.384.811	14.553.993
TOTAL ASSETS	97.484.823	129.658.535	102.558.262	130.519.300
LIABILITIES				
Short Term Liabilities	24.508.021	31.450.736	20.910.710	27.007.673
Financial Debt	6.701.896	4.209.577	6.363.260	4.727.191
Trade Debt	9.062.138	9.990.146	9.635.678	7.922.587
Long Term Liabilities	10.400.469	9.659.832	11.441.973	10.661.981
Financial Debt	1.408.738	928.343	909.857	798.223
ΕQUİTY	62.576.333	88.547.967	70.205.579	92.849.646
Capital	20.000.000	20.000.000	20.000.000	20.000.000
Net Income	25.038.815	31.427.086	7.621.616	6.658.513
Prior Years Income/Loss	16.930.525	35.762.225	41.969.340	64.862.714
TOTAL LIABILITIES	97.484.823	129.658.535	102.558.262	130.519.300
PROFIT AND LOSS STATEMENT	2016/12	2017/12	2017/03	2018/03
	TRY	TRY	TRY	TRY
Revenue	86.335.927	85.142.929	22.782.618	21.502.381
Gross Profit	28.665.996	40.477.046	9.298.634	7.839.958
Operating Income	26.917.389	37.166.348	8.473.884	8.038.298
Net Income Before Taxes	31.188.480	39.720.238	9.532.401	8.507.904
Net Income	25.038.812	31.427.082	7.621.616	6.658.512
Earnings per share	125%	157%	%38	33%

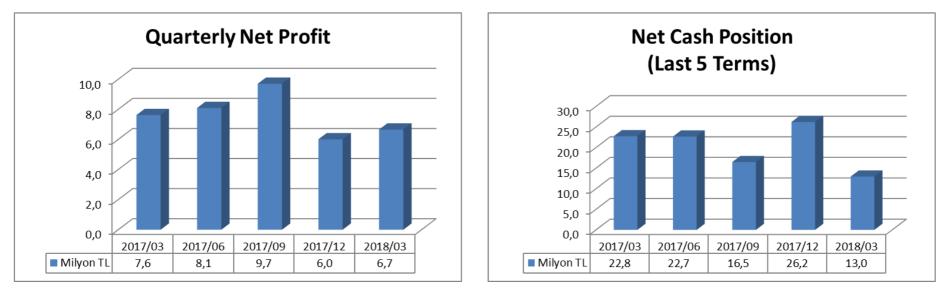
Operating Capital (MTRY)				
48,3 70,9	56,7	75,5		
2016/12 2017/12	2017/03	2018/03		
Growth - 2017/03-2018/03		(%)		
Asset Growth		27,26		
Operating Profit		-5,14		
Net Profit		-12,64		
Net Revenue		-5,62		
Equity		32,25		
Profitability - 2018/03		(%)		
Net Profit Margin		30,97		
EBITDA Margin		31,93		
ROA		5,10		
ROE		7,17		
Return - Last CP 8,16 TRY		(%)		
Return (%)		-13,19		
1 Month		-14,11		
3 Months		-21,61		
6 Months		-15,96		

# **Financial Highlights**





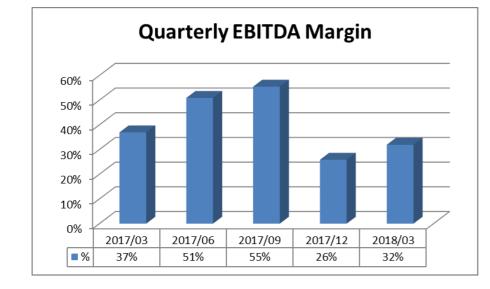




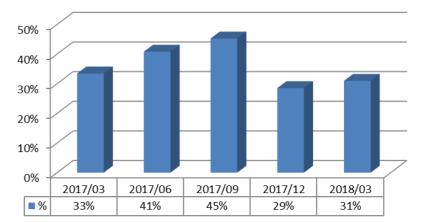
Investor Presentation - 2018 / 1st Quarter

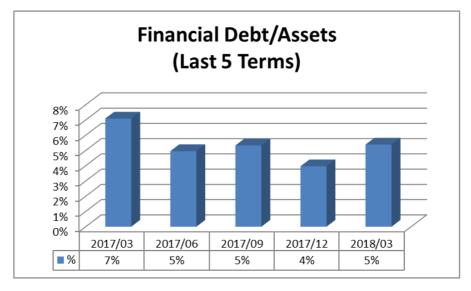
# **Financial Highlights**





Quarterly Net Profit Margin





### **Risk Protection**



- Business Contracts
  - %100 FX contracts
  - Contracts Supply & General Expense scope on FX
  - Inflation and Currency adjustment terms
  - Extra claim terms on price changes
- Natural Hedge
  - FX Assets-TRY Liabilities
  - Fixed rate/ TRY loans
  - Low Debt/Assets Ratio
- Forward Contracts
  - Long term fixed rate supply contracts
- Advance Procurement
  - Advance procurement w. high discount / future delivery contracts w. deferred payments at project inception
- Financial contracts



This presentation does not constitute an offer or invitation to purchase or subscription for any securities and no part of it shall form the basis of or be relied upon in connection with any contract or commitment whatsoever. Neither ORGE Enerji Elektrik Taahhüt A.Ş. nor any of its affiliates, advisors, representatives, directors, managers nor employees nor any other person shall have any liability whatsoever for any loss arising from any use of this presentation or its contents or otherwise arising in connection with it.

Company's financial statements are available on www.kap.gov.tr and www.orge.com.tr websites.

#### **Investor Relations Dept.**

Phone : +90 216 457 32 63 e-mail : <u>yatirimciiliskileri@orge.com.tr</u>

#### ORGE ENERJİ ELEKTRİK TAAHHÜT A.Ş.

Address : Kozyatağı Mah. Değirmen Sokak Nida Kule No:18 Kat:A 34742 Kadıköy / Istanbul Webpage : <u>www.orge.com.tr</u>